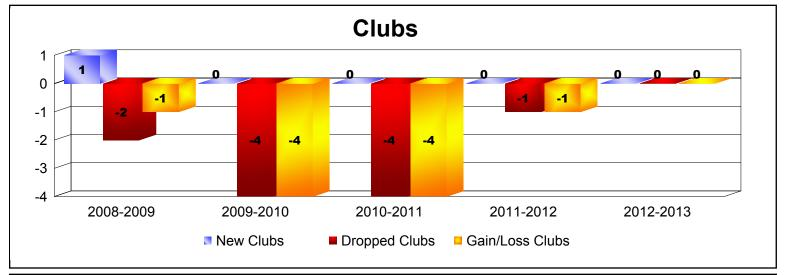
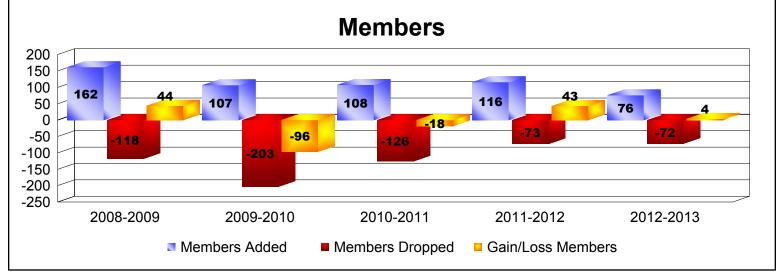
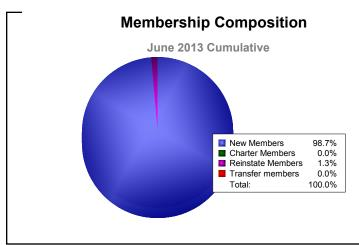
District T 4

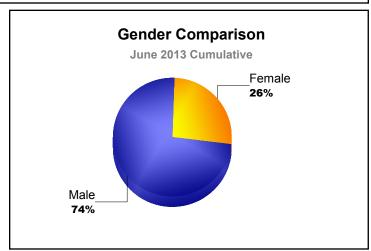
As of June 2013 Cumulative

Year	New Clubs	Dropped Clubs	Gain/ Loss Clubs	New Members	Charter Members	Reinstate Members	Transfer Members	Total Member Added	Total Members Dropped	Gain/ Loss Members
2008-2009	1	-2	-1	105	20	36	1	162	-118	44
2009-2010	0	-4	-4	80	0	26	1	107	-203	-96
2010-2011	0	-4	-4	97	0	3	8	108	-126	-18
2011-2012	0	-1	-1	112	0	0	4	116	-73	43
2012-2013	0	0	0	75	0	1	0	76	-72	4
Average	0	-2	-2	94	4	13	3	114	-118	-5









MBR0065 Page 1 of 1 9/12/2013 11:22:02AM